

How to login & study your course

(Guideline for new students)

Networkwalks Academy

STEP 1

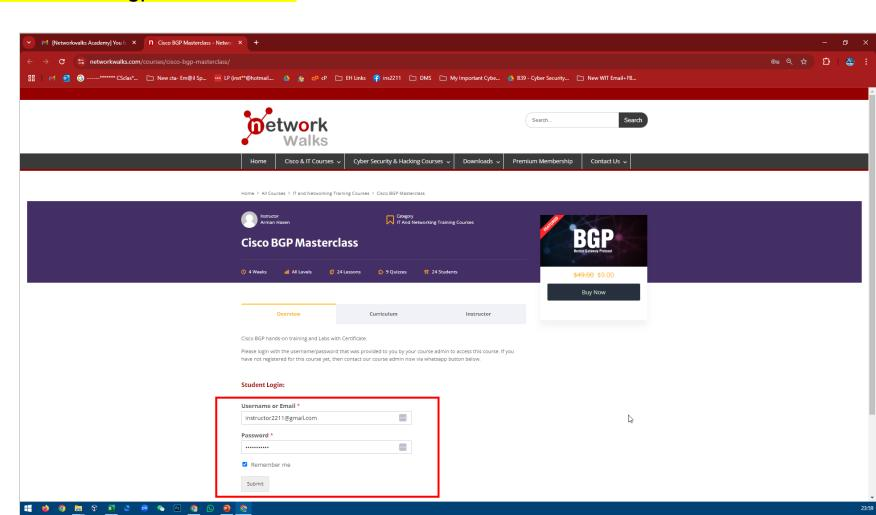
Open the course page link & login with your username & password that your course admin has created for

you: https://networkwalks.com/courses/cisco-bgp-masterclass/

Contact the course admin if you have not received the student login detail yet or have not registered for the course yet via whatsapp or email:

Whatsapp: +27-788 220 600 Email: info@networkwalks.com

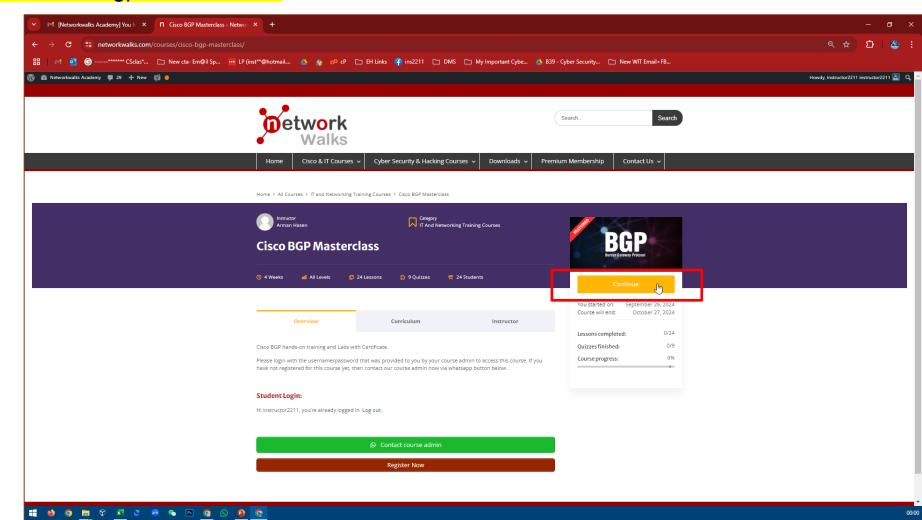




STEP 2

After login, open the below link again & click on continue (as shown in below picture):

https://networkwalks.com/courses/cisco-bgp-masterclass/

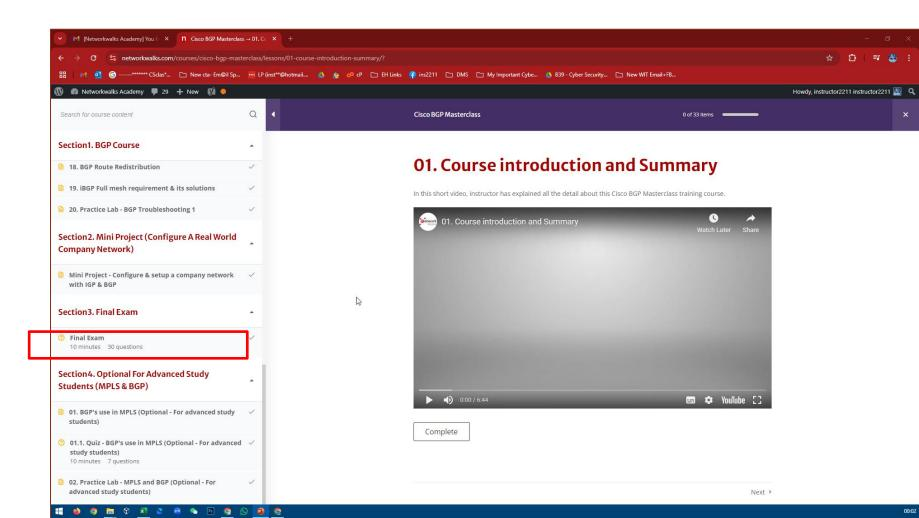


STEP 3

Complete all lectures, exercises, labs & quizzes. Then attempt the final exam.

Once you pass the final exam, your course admin will verify everything & they will contact you & share

the certificate with you.





Contact the course admin if you face any difficulties or need any help during the course study.

S Whatsapp: +27-788 220 600

Email: info@networkwalks.com



Thank You